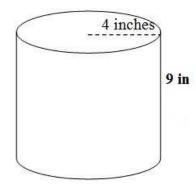
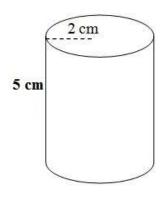
Find the surface area of each cylinder

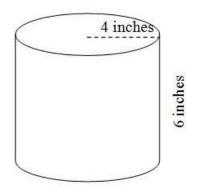
worksheet 1



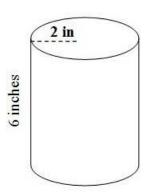
surface area =



surface area =



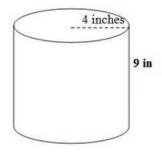
surface area =



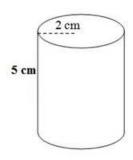
surface area =

Find the surface area of each cylinder

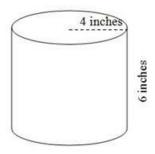
worksheet 1 answers



 $surface area = 326.56 in^2$



surface area = 87.92 cm²



surface area = 251.2 in²



surface are $a = 100.48 \text{ in}^2$